البنك التجاري للخدمات المالية (ذ.م.م.) ص.ب ۱۳۲۲، الدوحة، قطر هاتف: ۷۲۲۰ وEEE ۲۹۷۲ فاکس: ۱۹۵۷۸ ۹۷۲ ع۹۷۴



November 11, 2024

GLOBAL MARKETS

Indices	Closing	Char	ige	Performance		
indices	Level	Value	%	MTD (%)	YTD (%)	
Global						
S&P 500	5,995.5	22.4	0.4	5.1	25.7	
Dow Jones Ind. Average	43,989.0	259.6	0.6	5.3	16.7	
Nasdaq 100	21,117.2	15.6	0.1	6.2	25.5	
FTSE 100	8,072.4	(68.3)	(0.8)	(0.5)	4.4	
DAX 30	19,215.5	(147.0)	(0.8)	0.7	14.7	
CAC 40	7,338.7	(86.9)	(1.2)	(0.2)	(2.7)	
BIST 100	9,184.8	238.7	2.7	3.6	23.0	
Nikkei	39,500.4	119.0	0.3	1.1	18.0	
Hang Seng	20,728.2	(225.2)	(1.1)	2.0	21.6	
Shanghai Composite	3,452.3	(18.4)	(0.5)	5.3	16.0	
BSE Sensex	79,486.3	(55.5)	(0.1)	0.1	10.0	
GCC						
QE Index	10,623.6	55.1	0.5	0.9	(1.9)	
Saudi Arabia (TASI)	12,103.2	(27.7)	(0.2)	0.7	1.1	
UAE (ADX)	9,449.3	(17.0)	(0.2)	1.3	(1.3)	
UAE (DFM)	4,639.8	(4.3)	(0.1)	1.1	14.3	
Kuwait (KSE)	7,229.1	45.4	0.6	1.0	6.0	
Oman (MSM)	4,714.3	8.5	0.2	(0.7)	4.4	
Bahrain (BAX)	2,027.0	(3.6)	(0.2)	0.4	2.8	
MSCI GCC	1,064.5	0.7	0.1	1.2	(0.2)	
Dow Jones Islamic	7,252.2	3.3	0.0	4.0	19.5	
Commodity						
Brent	73.9	(1.8)	(2.3)	1.5	(4.1)	
WTI	70.1	(1.8)	(2.6)	1.2	(2.4)	
Natural Gas	2.9	(0.0)	(0.9)	(1.5)	25.6	
Gold Spot	2,694.8	(11.0)	(0.4)	(2.0)	30.1	
Copper	4.3	(0.1)	(2.8)	(0.8)	10.7	

Source: S&P Capital IQ

GCC MARKET OVERVIEW

GCC Fundamentals	P/E (x)	P/B (x)	Dividend Yield (%)	EV / EBITDA (x)
Qatar All Share	11.8	1.4	5.46%	13.0
DSM 20	11.8	1.5	5.94%	11.4
Saudi Arabia (TASI)	21.5	4.8	5.74%	15.4
UAE (ADX)	19.4	2.7	2.11%	15.4
UAE (DFM)	11.9	5.4	5.36%	10.4
Kuwait (KSE)	16.8	1.9	5.55%	16.3
Oman (MSM)	9.3	0.9	5.18%	4.4
Bahrain (BAX)	10.5	2.2	4.40%	11.1

Source: Refinitiv Eikon, Bloomberg

TOP GAINERS & LOSERS

CCC Turnelling Andricks	Close	1D C	nange	Performance		\/-I ((000)	P/E
GCC Trading Activity	Price	Value	%	1Y (%)	1M (%)	Vol. ('000)	TTM
Top Gainers							
Qatar General Insurance & Reinsurance Company	1.3	0.0	2.6%	-5.0%	-9.3%	257	NM
Widam Food Company	2.6	0.1	2.1%	4.6%	-0.3%	769	89
Qatar Navigation	11.4	0.1	1.2%	5.1%	1.7%	339	12
Gulf International Services	3.2	0.0	1.2%	0.5%	-9.5%	8,550	10
INMA Holding Company	3.9	0.0	1.2%	-11.4%	0.9%	1,308	13
Top Losers							
Ezdan Holding Group	1.2	(0.0)	-2.4%	-2.0%	-0.4%	16,960	NM
Qatar Cinema and Film Distribution Co.	2.6	(0.1)	-2.4%	-11.7%	1.4%	4	36
Al Faleh Educational Holding Company	0.8	(0.0)	-1.6%	35.3%	26.4%	2,773	15
Mazaya Real Estate Development	0.6	(0.0)	-1.4%	-1.6%	-4.7%	7,140	NM
Diala Brokerage and Investment Holding Company	1.2	(0.0)	-1.3%	-11.4%	-0.7%	1,106	36

Source: S&P Capital IQ

MARKET COMMENTARY

Global

Global stock markets gave mixed signal on Friday. US Market was set for a muted open on Friday, as a rally powered by a sweeping Trump win and an expected interest-rate cut paused after lifting the S&P 500 futures above the 6,000 mark for the first time. The S&P 500 rose by 22.4 points (0.4%) to close at 5,995.5, while the Dow Jones Industrial Average increased by 259.6 points (0.6%) to finish at 43,989.0. The Nasdaq 100 gained 15.6 points (0.1%) to close at 21,117.2. In Europe, the FTSE 100 decreased by 68.3 points (0.8%) to close at 8,072.4, while Germany's DAX 30 declined by 147.0 points (0.8%) to 19,215.5. France's CAC 40 dropped by 86.9 points (1.2%) to close at 7,338.7, whereas Turkey's BIST 100 rose by 238.7 points (2.7%) to 9,184.8. In Asia, Japan's Nikkei increased by 119.0 points (0.3%) to 39,500.4, while Hong Kong's Hang Seng fell by 225.2 points (1.1%) to 20,728.2. The Shanghai Composite declined by 18.4 points (0.5%) to 3,452.3, while India's BSE Sensex dropped by 55.5 points (0.1%) to close at 79,486.3. Oil losses 2.3% with Brent crude closing at USD 73.9 per barrel and US WTI crude settling at USD 70.1.

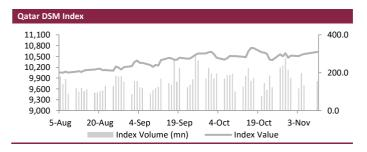
GCC

Saudi Arabia's TASI index fell by 27.7 points (0.2%) to close at 12,103.2. The UAE's ADX index declined by 17.0 points (0.2%) to reach 9,449.3, while Dubai's DFM index fell by 4.3 points (0.1%) to close at 4,639.8. Kuwait's KSE index rose by 45.4 points (0.6%) to 7,229.1. Oman's MSM index increased by 8.5 points (0.2%) to 4,714.3, while Bahrain's BAX index dropped by 3.6 points (0.2%) to 2,027.0.

Qatar

Qatar's benchmark closed positive at 10,623.6 on Sunday. The Banks & Financial Services sector rose by 0.58% to close at 4,693.4. The Consumer Goods & Services sector declined by 0.30% to 7,761.7, while the Industrials sector increased by 0.37% to reach 4,318.4. The Insurance sector gained 0.03% to close at 2,378.0, and the Real Estate sector declined by 0.27% to 1,676.7. The Telecoms sector remained unchanged at 1,829.4, while the Transportation sector rose by 1.19% to close at 5,348.3.

The top performer includes Qatar General Insurance & Reinsurance Company and Widam Food Company while Ezdan Holding Group and Qatar Cinema and Film Distribution Co. were among the top losers. Trading saw a volume of 153.8 mn shares exchanged in 12,209 transactions, totalling QAR 391.2 mn in value with market cap of QAR 628.5 bn.



Source: Investing.com

QE Sector Indices	Closing Level	1D Change (%)
Banks & Financial Services	4,693.4	0.58%
Consumer Goods & Services	7,761.7	-0.30%
Industrials	4,318.4	0.37%
Insurance	2,378.0	0.03%
Real Estate	1,676.7	-0.27%
Telecoms	1,829.4	0.00%
Transportation	5,348.3	1.19%

Source: Qatar Stock Exchange

Qatar Trading Summary	Buy (%)	Sell (%)
Qatari Individuals	31.4	34.2
Qatari Institutions	39.2	28.8
Qatari - Total	70.6	63.0
Foreign Individuals	14.7	15.2
Foreign Institutions	14.7	21.8
Foreign - Total	29.4	37.0

Source: Qatar Stock Exchange

Fax: +974 444 19578

البنك التجاري للخدمات المالية (ذ.م.م.) ص.ب ٣٢٣٢، الدوحة، قطر هاتف: 7700 P333 3VP+ فاكس: ۸۷۵۹۱ 3333 3۷۴+



November 11, 2024

KEY NEWS OF QATAR

QFC in pact with Dukhan Bank to provide tailored services to firms

The Qatar Financial Centre Authority (QFCA) and Dukhan Bank (DKB) have signed a memorandum of understanding (MoU) to facilitate collaboration aimed at supporting QFC-licensed firms. The MoU designates Dukhan Bank as a strategic partner, providing corporate banking accounts, customized banking solutions, and immediate banking services for employees of new firms within the QFC. As part of the partnership, a co-branded, temporary physical space within the QFC will allow Dukhan Bank to serve these firms and their staff effectively. QFCA's CEO Yousuf Mohamed al-Jaida emphasized the MoU's role in strengthening Qatar's financial ecosystem, while Dukhan Bank's acting CEO Ahmed I. Hashem noted it highlights their commitment to providing innovative Shariah-compliant solutions that support business growth in Qatar.

Milaha constructs new QAR 80 mn Yachts and Ships Yard at Marsa Port in **Umm Alhoul Free Zone**

Milaha and Qatar Free Zones Authority (QFZA) have signed an agreement to establish the Milaha Yachts and Ships Yard at Marsa Port in Umm Alhoul Free Zone. This new facility, covering 22,000 square meters, will support Qatar's vision as a global maritime hub by offering services such as maintenance, refits, and repairs for yachts, naval ships, and traditional dhows. The yard will feature two sheds, three workshops, and an open yard, equipped with a Synchro Lift for vessels over 70 meters and a travel lift for smaller vessels. Located near Hamad Port and Doha, the project aims to create jobs, attract Qatari talent, and strengthen Qatar's position in the maritime industry. Sheikh Mohammed bin Hamad bin Faisal al-Thani, CEO of QFZA, and Fahad bin Saad al-Qahtani, CEO of Milaha, highlighted the facility's role in boosting maritime operations and contributing to sustainable economic growth.

QIB recognised as Safest Islamic Bank in Qatar and 2nd in GCC by Global Finance

Qatar Islamic Bank (QIB) has been named the Safest Islamic Bank in Qatar and second in the GCC by Global Finance's World's Safest Banks 2024 - Islamic Banks In GCC ranking, highlighting its stability and strength in Islamic banking. With assets of QAR 197.5 bn as of September 2024, QIB is Qatar's largest Islamic bank and ranks among the Top 10 Islamic financial institutions for safety. CEO Bassel Gamal emphasized the bank's commitment to safety, innovation, and customer satisfaction. QIB's focus on digitalization has led to 99% of transactions being conducted via self-service, enhancing customer experience. Aligned with Qatar's National Vision 2030, QIB's strategies have driven cost-efficiency, with a 17.3% cost-to-income ratio and a 2.5% ROA. The bank also reported a record net profit of QAR 3.27 bn for January-September 2024, underscoring its strong market position.

KEY NEWS OF SAUDI ARABIA

Biban 24 concludes with USD 9 bn in deals, boosting Saudi Arabia's SME

The Biban 24 event in Riyadh, organized by Saudi Arabia's General Authority for Small and Medium Enterprises (Monsha'at), concluded with over SAR 35.4 bn (USD 9.42 bn) in agreements, highlighting the Kingdom's commitment to developing its SME sector in line with Vision 2030. Attended by more than 182,000 people, Biban 24 featured partnerships with major international organizations and local banks, which provided over SAR 15 bn in financing for Saudi entrepreneurs. The five-day event showcased emerging technologies, e-commerce solutions, and featured 300+ panels with 250 speakers, covering sectors from media to finance. Over 115 business owners pitched to investors, leading to agreements with 65 companies, and more than 1,350 startups from 72 countries participated. Biban 24 also graduated 12 startups from its Real Estate Innovation Accelerator and launched a virtual lab to support entrepreneurs. The event fostered collaboration among entrepreneurs, investors, and accelerators, creating a supportive entrepreneurial ecosystem focused on innovation and economic growth.

Saudi Arabia to boost military sector, partnerships at Airshow China 2024

Saudi Arabia, led by the General Authority for Military Industries (GAMI), will participate in the 2024 China Aviation and Aerospace Exhibition in Zhuhai from Nov. 12 to 17, showcasing the Kingdom's advancements in military technology and equipment, particularly in aviation. The Saudi pavilion, featuring government and private entities, aims to foster international partnerships, attract investment, and bolster the Kingdom's military

manufacturing capabilities, with a goal to localize over 50% of government spending on military equipment by 2030. GAMI's initiatives align with Vision 2030, targeting a defense sector GDP contribution of USD 17 bn, with an additional USD 9 bn to non-oil revenues, creating 100,000 job opportunities. Highlighting 74 investment opportunities worth SAR 150 bn (USD 40 bn) and a projected total investment contribution of USD 10 bn by 2030, Saudi Arabia's participation in the exhibition underscores its commitment to becoming a key global player in the defense industry. The event is also an avenue for strengthening collaboration with global investors, showcasing Saudi Arabia's conducive investment environment, and reinforcing its G20 position as a rapidly growing economy.

KEY NEWS OF UAE

UAE, Brazil strengthen bilateral cooperation and discuss international developments

Lana Nusseibeh, UAE Assistant Minister for Political Affairs, visited Brazil on 5-6 November 2024 to enhance UAE-Brazil relations ahead of the UAE's participation in the G20 summit. She conducted political consultations with Carlos Sergio Sobral Duarte, Brazil's Secretary of Africa and the Middle East, discussing cooperation on trade, investment, climate change, and multilateral diplomacy. Nusseibeh met with Brazilian Foreign Minister Mauro Vieira and other officials, emphasizing Brazil's key role in international processes and expressing UAE support for Brazil's G20 agenda on inequality, energy transition, and global governance reform. Both nations highlighted their partnership through the UN Security Council and celebrated the 50th anniversary of diplomatic relations, looking forward to further collaboration through the UAE-MERCOSUR CEPA and COP events. Nusseibeh also engaged with students, diplomats, and policy advisors in Brasilia, affirming the UAE's dedication to a prosperous, enduring partnership with Brazil.

OTHER REGIONAL AND GLOBAL NEWS

Oil prices fall as Hurricane Rafael expected to start weakening

Oil prices slightly declined on Friday, with Brent crude falling 0.3% to USD 75.37 per barrel and US West Texas Intermediate (WTI) rising 0.5% to USD 72.01. The decline followed a rise the previous day, driven by concerns over Hurricane Rafael's impact on US oil production, which dissipated as the storm weakened and moved away from key oil fields. While prices were supported by expectations that President-elect Donald Trump's policies may tighten sanctions on Iran and Venezuela, a strong dollar and a 9% drop in China's crude imports in October limited gains. Additionally, rising US crude inventories added downward pressure. Despite Friday's drop, both Brent and WTI are set to post weekly gains of 3.1% and 4.1%, respectively.

Gold on track for worst week in over five months

Gold prices fell on Friday, heading for their largest weekly decline in over five months as markets reacted to Donald Trump's victory and its potential impact on US interest rates. Spot gold dropped 0.7% to USD 2,688.30 per ounce and 1.7% over the week, with US gold futures also down 0.4%. Analysts suggest the market is balancing post-election uncertainties, expecting consolidation or correction in the short term. Although the Federal Reserve recently cut interest rates by 25 basis points, its cautious stance on further cuts, coupled with the inflationary impact of Trump's tariff policies, is cooling gold demand. Higher interest rates typically reduce the appeal of gold, a non-yielding asset. Demand in India has also slowed due to price volatility, while silver, platinum, and palladium also posted weekly losses.

Indonesia, China seal USD 10 bn in deals on President Prabowo's first overseas trip

During his first overseas tour as Indonesia's president, Prabowo Subianto secured over USD 10 bn in business agreements with China, focusing on renewable energy, health, and food security. His visit to Beijing, where he met Chinese President Xi Jinping, reinforced Indonesia-China relations, adding security as a new area of cooperation alongside political, economic, maritime, and cultural ties. The two nations will hold their first joint foreign and defense ministers meeting next year. Prabowo emphasized collaboration for peace and prosperity, highlighting China's significant role in Indonesia's economic ambitions through investment in infrastructure and industrial projects. His strategy balances economic ties with China and defense relations with the US, aiming to attract additional American investment in Southeast Asia. Prabowo's tour aims to solidify Indonesia's global standing and set a legacy in international relations, bolstered by his multilingual abilities and diplomatic approach.

Commercial Bank Financial Services (L.L.C.)
PO Box 3232, Doha, State of Qatar
Tel: +974 4449 5522
Fax: +974 444 19578

البنك التجاري للخدمات المالية (ذ.م.م.) ص.ب ۳۲۲۲، الدوحة، قطر هاتف: ۹۵۲۲ وEEE + فاکس: ۱۹۵۷۸ eeee



November 11, 2024

FX RATES

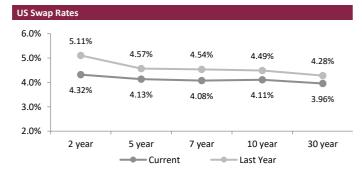
Currencies	Value	Currencies	Value
EUR/USD	1.07	USD/QAR	3.64
USD/JPY	152.63	EUR/QAR	3.91
GBP/USD	1.29	JPY/QAR	0.02
USD/CHF	0.87	GBP/QAR	4.71
USD/CAD	1.39	CHF/QAR	4.16
AUD/USD	0.66	CAD/QAR	2.62
NZD/USD	0.60	AUD/QAR	2.40
USD/INR	84.37	INR/QAR	0.04
USD/TRY	34.38	TRY/QAR	0.11
USD/ZAR	17.57	ZAR/QAR	0.21
USD/BRL	5.78	BRL/QAR	0.63

Source: S & P Capital IQ

INTERBANK OFFERING & US SWAP RATES

Duration	Overnight	1 Week	1 Month	3 Month	1 Year
LIBOR	5.06	0.08	4.96	4.85	6.04
EURIBOR	3.16	3.14	3.09	3.03	2.53
QIBOR	5.25	5.30	5.30	5.20	4.60
SAIBOR	4.95	5.01	5.24	5.41	5.11
EIBOR	4.63	4.75	4.50	4.58	4.38
BMIBOR	5.35	5.58	6.07	5.84	5.51
KIBOR	2.06	3.38	3.69	3.94	4.31

Source: Refinitiv Eikon, Qatar Stock Exchange



Source: Investing.com

GCC COMPANY RESULT

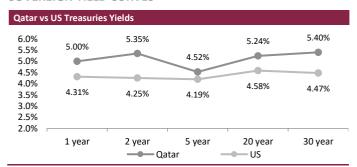
Company Name	Exchange	Ticker	Revenues (Mn)	YoY (%)	Net Profit (Mn)	YoY (%)
Bahrain Car Parks Company	BAHRAIN BOURSE	CPARK	-	-	0.3	50.00%
Bahrain Ship Repairing And Engineering Company	BAHRAIN BOURSE	BASREC	-	-	0.2	0.00%
Bahrain Kuwait Insurance Company	BAHRAIN BOURSE	BKIC	29.2	3.47%	1.1	-10.06%
Wafrah For Industry And Development Co.	SE	WAFRAH	41.7	-10.80%	1.8	-64.66%
Tourism Enterprise Co.	SE	TECO	2.1	-8.47%	1.2	-57.06%
Methanol Chemicals Co.	SE	CHEMANOL	179.3	-0.79%	-24.4	0.65%
Saudi Marketing Company	SE	SMARKETI	449.2	4.63%	7.1	45.05%
Rabigh Refining And Petrochemical Co.	SE	PETROR	9,957.0	-21.27%	-1,300.0	-13.54%
Arab Sea Information System Co.	SE	ARABSEA	11.1	51.36%	-4.6	20.15%
Qassim Cement Company	SE	QACCO	264.9	119.20%	72.4	800.27%
Al-Jouf Agricultural Development Co.	SE	ALJOUF	147.0	-1.69%	18.6	-10.00%
Dallah Healthcare Co.	SE	DALLAH	847.7	13.06%	126.2	27.59%
Perfect Presentation For Commercial Services Co.	SE	2P	268.6	-0.63%	36.9	6.63%
Fawaz Abdulaziz Alhokair Co.	SE	CENOMI	1,170.0	8.96%	19.3	109.51%
Al Jouf Cement Co.	SE	JOUF	74.9	-5.76%	10.0	-66.41%
Maharah Human Resources Co.	SE	MAHARAH	558.4	18.43%	24.4	19.46%
Saudi Industrial Export Co.	SE	SIECO	0.3	-95.42%	-3.3	61.57%
Raydan Food Co.	SE	RAYDAN	32.7	-20.38%	-12.8	-138.61%
Saudi Manpower Solutions Co.	SE	SMASCO	0.5	1.73%	0.0	-34.39%
Arabian Contracting Services Co.	SE	ALARABIA	352.9	16.08%	44.3	-29.59%
Arabian Centres Co.	SE	CENOMICE	587.1	3.42%	328.1	11.75%
Sumou Real Estate Co.	SE	SUMOU	109.3	46.63%	29.8	3.99%

Note: Results were published on 10th November, all the numbers are in local currency.

FX Commentary

The US dollar was poised to end the week with a slight gain of about 0.2%, at 104.50 against a basket of currencies, following volatility influenced by Donald Trump's election victory. The dollar had rallied 1.53% on Wednesday, driven by "Trump trades", but corrected slightly as traders closed profitable positions. The euro fell 0.3% for the week, trading at USD 1.07, amid political instability in Germany. The pound was down to USD 1.29, having dropped from USD 1.30. The yuan was weaker at 7.1476 per dollar in the onshore market, and the Australian dollar fell 0.4% to USD 0.66. The yen held steady at 152.63 per dollar, while the Australian dollar posted a 1.85% weekly gain.

SOVEREIGN YIELD CURVES



Source: Investing.com

5 Years CDS	Spreads	3M Change
US	33.0	(2.3)
UK	19.2	(3.0)
Germany	9.9	0.9
France	31.9	(2.1)
Italy	58.7	(10.8)
Greece	59.7	(11.1)
Japan	20.4	(1.7)

E V CDC	C	SIVI
5 Year CDS	Spreads	Change
Turkey	252.6	(23.3)
Egypt	561.7	(139.9)
Abu Dhabi	42.6	0.8
Bahrain	185.6	5.1
Dubai	63.7	8.1
Qatar	42.0	0.2
Saudi Arabia	63.1	1.0

Source: S&P Capital IQ

Commercial Bank Financial Services (L.LC.)
PO Box 3232, Doha, State of Qatar
Tel: +974 4449 5522
Fax: +974 44419578

البنك التجاري للخدمات المالية (ذ.م.م.) ص.ب ۱۳۲۲، الدوحة، قطر هاتف: ۱۳۵۲ و EEE +۹۷۲ فاکس: ۱۹۵۷۸ ع۹۷۴



November 11, 2024

QSE MAIN FINANCIAL INDICATORS

Company	Dividend Yield (%)	P/B.V Ratio (x)	P/E Ratio (x)	EPS (QAR)	Book Value/Share (QAR)	Stock Price (QAR)	Company
QNB	3.75	1.80	9.97	1.74	9.62	17.35	QNB
Qatar Islamic Bank	3.44	1.94	11.29	1.87	10.88	21.10	المصرف
Comm. Bank of Qatar	5.90	0.68	5.32	0.80	6.23	4.24	التجاري
Doha Bank	4.19	0.52	6.86	0.26	3.43	1.79	بنك الدوحة
Ahli Bank	6.88	1.35	10.79	0.34	2.70	3.64	الاهلي
Intl. Islamic Bank	4.19	2.23	13.51	0.80	4.83	10.75	الدولي
Rayan	4.17	0.95	15.11	0.16	2.52	2.40	الريان
Lesha Bank (QFC)	0.00	1.21	14.75	0.09	1.13	1.37	بنك لشا QFC
Dukhan Bank	4.28	1.52	14.78	0.25	2.47	3.74	بنك دخان
National Leasing	3.77	0.62	23.84	0.03	1.29	0.80	الاجارة
Dlala	0.00	1.23	Н	0.00	0.96	1.18	دلالة
Qatar Oman	0.00	1.05	nm	nm	0.70	0.74	قطروعمان
Inma	1.27	1.37	13.91	0.28	2.88	3.95	إنماء
Banks & Financial Services	3.98	1.49	10.26	0.75	5.15		البنوك والخدمات المالية
Zad Holding Company	4.75	3.08	19.83	0.69	4.45	13.69	زاد
Qatar German Co. Med	0.00	4.61	H	0.01	0.32	1.47	الطبية
Baladna	5.19	1.10	H	0.01	1.22	1.34	بلدنا
Salam International	4.35	0.53	12.36	0.06	1.29	0.69	السلام
Medicare	4.61	1.40	33.03	0.14	3.40	4.77	الرعاية
Cinema	2.69	1.29	38.70	0.07	2.02	2.60	السينما
Qatar Fuel	5.90	1.73	14.79	1.03	8.82	15.26	قطر للوقود
Widam	0.00	2.88	88.55	0.03	0.89	2.57	ودام
Mannai Corp. Al Meera	6.55	1.85	8.74	0.44	2.06	3.82	مجمع المناعي
	5.80	1.95	16.46	0.89	7.51	14.66	الميرة
Mekdam MEEZA QSTP	0.00 2.46	23.99 3.03	12.70 34.95	0.28 0.09	0.15 1.07	3.58 3.25	مقدام
Faleh	3.97	0.74	15.10	0.09	1.07	0.79	ميزة الذالح
Consumer Goods & Services	5.18	1.73	17.37	0.05 0.28	2.80		الفالح الخدمات والسلع الاستهلاكية
QAMCO	5.43	1.09	16.25	0.28	1.18	1.29	قامكو
Ind. Manf. Co.	5.12	0.64	8.91	0.29	3.94	2.54	فامعو التحويلية
National Cement Co.	8.00	0.83	13.16	0.29	4.53	3.75	الاسمنت
Industries Qatar	5.78	2.17	16.44	0.82	6.21	13.49	ہرسست صناعات قطر
The Investors	9.95	0.63	12.04	0.13	2.39	1.51	المستثمرين
Electricity & Water	5.31	1.20	12.18	1.33	13.52	16.20	کهریاء وماء
Aamal	0.00	0.69	14.33	0.06	1.29	0.89	اعمال أعمال
Gulf International	4.76	1.49	12.54	0.25	2.12	3.15	الخليج الدولية
Mesaieed	5.46	1.21	22.08	0.07	1.31	1.58	مسیعید
Estithmar Holding	0.00	1.23	16.74	0.11	1.48	1.82	 استثمار القابضة
Industrials	5.26	1.49	15.80	0.24	2.56		الصناعات
Qatar Insurance	4.68	11.22	nm	nm	0.19	2.14	قطر
Doha Insurance Group	7.03	1.03	9.46	0.26	2.41	2.49	مجموعة الدوحة للتامين
QLM	6.06	1.15	9.17	0.23	1.80	2.06	كيو إل إم
General Insurance	0.00	0.33	nm	nm	3.89	1.30	العامة
Alkhaleej Takaful	5.19	0.99	11.81	0.20	2.33	2.31	الخليج التكافلي
Islamic Insurance	5.79	2.43	11.17	0.77	3.56	8.64	الاسلامية
Beema	4.44	1.58	12.64	0.32	2.56	4.05	بيمه
Insurance	4.69	1.70	nm	nm	1.34		التأمين
United Dev. Company	4.75	0.36	11.84	0.10	3.18	1.16	المتحدة للتنمية
Barwa	6.23	0.52	9.84	0.29	5.57	2.89	بروة
Ezdan Holding	0.00	0.92	Н	0.00	1.27	1.17	إزدان القابضة
Mazaya	4.04	0.65	nm	nm	0.95	0.62	مزايا
Real Estate	1.96	0.70	30.48	0.04	1.93		العقارات
Ooredoo	4.67	1.42	15.47	0.76	8.31	11.77	Ooredoo
Vodafone Qatar	5.95	1.64	14.59	0.13	1.13	1.85	فودافون قطر
Telecoms	4.89	1.45	15.31	0.40	4.22		الاتصالات
Qatar Navigation	3.30	0.78	12.98	0.87	14.63	11.35	الملاحة
Gulf warehousing Co	3.44	0.77	8.32	0.38	4.13	3.20	مخازن
Nakilat	3.23	1.94	16.06	0.27	2.23	4.33	ناقلات
Transportation	3.27	1.24	14.29	0.37	4.32		النقل
Exchange	4.23	1.37	13.27	0.34	3.27		

Source: Qatar Stock Exchange; "nm" stands for Minus ratio due to company losses according to the latest financial data and "H" stands for The P/E ratio is one hundred times and more.

DISCLAIMER

It is understood that any opinions expressed by Commercial Bank Financial Services or its affiliates as to the commentary, market information, and future direction of prices of specific securities reflect the views of the individual analyst who issued them and do not necessarily represent the views of Commercial Bank Financial Services or its affiliates in any way. In no event shall CBFS or its affiliates have any liability for any direct or indirect losses incurred in connection with any decision made, action or inaction taken by any party in reliance upon the information provided in this material or for any delays, inaccuracies, errors in, or omissions of the said information.

